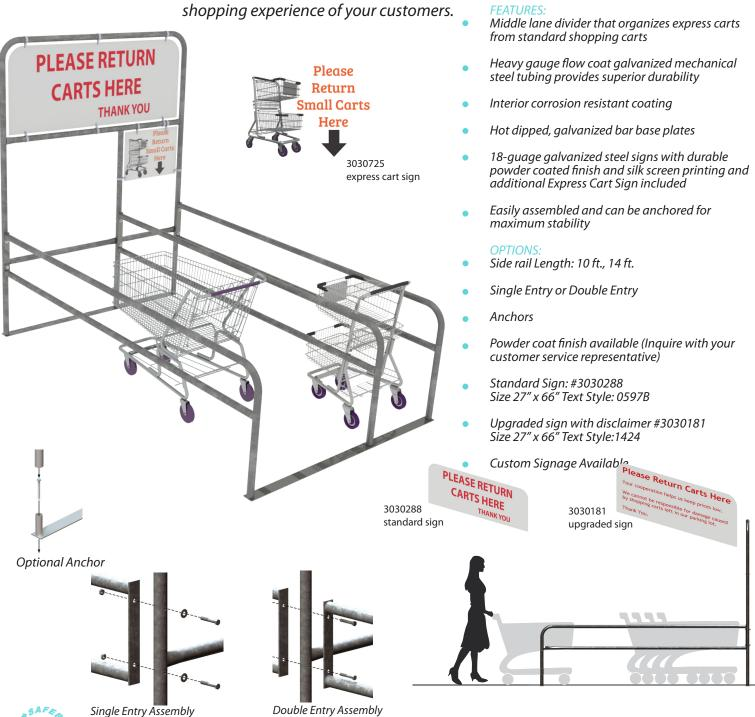
Express Cart Dual Cart Corral

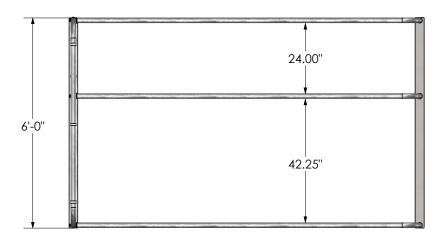
This Cart Corral has all the benefits of our quality cart corrals with the addition of a divider to organize express shopping carts and regular shopping carts. Cart Corrals ensure the safety and simplicity of gathering your carts while decreasing damage to customers' vehicles from stray carts. Strategically place our corrals throughout your parking lot to reduce the labor costs of cart retrieval and enhance the



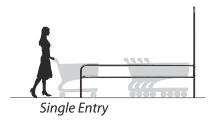
PH: 800-455-3802

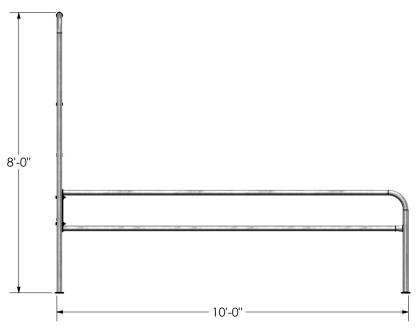
NATIONAL CART CO





Freight Class: 250 NMFC Code: 164390-S3





NATIONAL CART CO



Cart Corral Order #	Model	W	L	Н	Entry	Weight
8030441	CC-721-10 6Wx10Lx8H EXP CRT	6'	10'	8'	Single	266 lbs.
B000108	5" Lag Bolt Anchor	-	-	-	-	-

One of the first two signs per cart corral is included, this corral only also includes the small cart return sign. Please indicate the sign order number of one of the first two signs when placing your order. To customize your sign, please contact your customer service representative. Other sign features are available on our sign page!

Sign Order #	Model		W
3030181	CCS-2766-1424 WHITE BG/RED PRINT	27"	66"
3030288	CCS-2766-0597B, WHT BKG/RED PRNT	27"	66"
3030725	CCS-1722-SMALL CART RETURN	17"	22.5"

Can't find exactly what you need? Give us a call and we'll help you with the perfect solution! PH: 800-455-3802