Enclosed Cabinets

These mobile cabinets are ideal for in store use as well as shipping of product from commissary to store. The cabinet is available in regular and heavy duty models.



- All welded sanitary aluminum
- 1.5" spacing between pans
- Door mounted with 3 heavy duty hinges that assure years of easy operation
- Designed for use with pans sized 18 x 26" pan

- (4) 5" x 1.25" swivel casters with polyurethane wheels. Replacement order #B000312
- Fasteners replacement order #B5000543 and #B001257

- Reinforced under carriage (heavy duty only)
- Heavy duty unit includes extra inside tubular support and 4 aluminum corner bumpers
- Extra corner gussets provide increased support (heavy duty only)
- (4) 5" x 2" flat plate swivel casters with polyurethane wheels. Replacement order #B000626
- Fasteners replacement order #B000060 and #B001225







8040552 Base -Heavy Duty





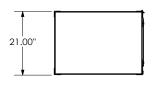
PH: 800-455-3802

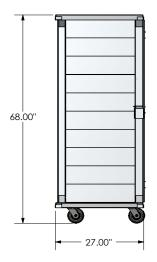


www.nationalcart.com



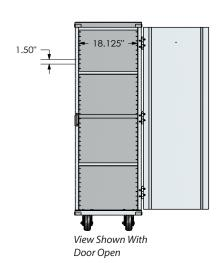
Freight Class: 125 NMFC Code: 081570-S3



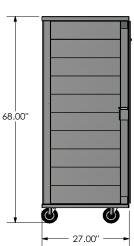






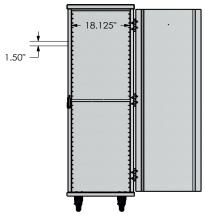


21.00"



NOTE: CABINETS ARE DESIGNED FOR USE WITH PANS SIZED 17.813" to 18.125" IN WIDTH

8040169



View Shown With Door Open

Order #	Model	W	L	Н	Shelf Spacing	Pan Capacity	Weight
8040169	AL-1840-EC AL. 40 PAN CAP. LT. DUTY	21"	27"	68"	1 1/2"	(40) 18" x 26" Pans	99 lbs.
8040552	AL-1840-EC-HD, ENCL CABINET	21"	27"	68"	1 1/2"	(38) 18" x 26" Pans	118 lbs.

Can't find exactly what you need? Give us a call and we'll help you with the perfect solution! PH: 800-455-3802